

#### **BIZ KID\$**

# **Episode 110: How to Achieve Your Financial Goals**

#### **Episode 110 Synopsis:**

Join us and you'll learn to track your expenses, get control of your spending, and invest what's left over to reach your financial goals. You'll see the importance of starting young, while time is on your side. Meet some high school entrepreneurs who started a sports business.

#### **Contents**

Biz Terms (Vocabulary) Equipment and Materials Needed

Day One: Lesson Plan Day Two: Lesson Plan Family Activity Sheet

Biz Kid\$ Curriculum Package #110

**BIZ KID\$** 













#### **BIZ TERMS**

## **Episode 110: How to Achieve Your Financial Goals**

- 1. bank
- 2. budget
- 3. certificate of deposit (CD)
- 4. compound interest
- 5. credit union
- 6. empowering
- 7. financial diary
- 8. goals
- 9. gross profit
- 10. invest
- 11. net profit
- 12. opportunity cost

- 13. penalty
- 14. profit
- 15. realistic
- 16. records
- 17. relevant
- 18. rewarding
- 19. save
- 20. savings account
- 21. spend
- 22. track spending

#### **Suggestions for using Biz Terms include:**

- Have students research and write dictionary definitions.
- Discuss the use of these terms in the episode of "Biz Kid\$".
- Have students construct sentences using these terms.
- Have students write paragraphs, stories, dialogs, "raps", or lyrics.













## **Episode 110 How to Achieve Your Financial Goals**

#### **Equipment/Materials/Prep needed:**

#### **Day One and Day Two:**

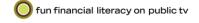
- TV or projection system
- DVD player
- DVD of Episode 110

#### Day Two only:

- Student copies of the "Family Activity Sheet".
- Student copies of the "Biz Terms" Sheet.
- Paper, pens, pencils, color markers, and highlighters for students making ads and posters.
- Computers for students to explore web sites listed.
- Guest speaker to be greeted and directed to the correct location for the session.

#### **Preparation:**

- Check to be sure needed equipment is available and operational prior to the sessions.
- Gather listed materials.
- Make an appropriate number of copies of the "Biz Terms" Sheet and the "Family Activity Sheet".
- Invite guest speaker from the local community regarding fraud and how to prevent being scammed.













## **Episode 110: How to Achieve Your Financial Goals**

#### **Day One**

#### **Previewing Questions:**

### Day One Introduction

Welcome students/youth to "Biz Kid\$" and introduce yourself, giving your name and job title.

Explain that "Biz Kid\$" is a program to help people become financially educated, learn work-readiness skills, and to even become entrepreneurs...Biz Kids!!! They can view the program "Biz Kid\$" with their families on Public Television stations all over the country, and also participate by using the "Biz Kid\$" web site. Today, they get to see an episode with you.

Today's pre-viewing question:

What do you think of when a referee raises their arms straight up in the air and yells, "GOAL!!!"?

Students will probably relate to soccer or football goals; and then tell them that there are other types of goals as well that relate to money or finance. Reaching those goals is also a winning situation! Say that you are now going to watch this "Biz Kids" episode together, and you'll share more following the program.

Show Episode 110 "How to Achieve Your Financial Goals".

Activity to follow viewing the program together:













Ask students to raise their left thumb if they've ever written in a diary. Keeping those thumbs up, ask students to raise their right hand if they've ever thought about reading someone else's diary!!! After the laugh, ask them to put thumbs and hands down.

- 1. Explain that today they have the opportunity to keep a **"Time Diary**" to determine how they budget their time.
- 2. Say that in the next session they will compare and contrast their "**Time Budget**" with that of others.
- 3. Distribute the "How I Spend My Time Diary" Worksheet to students.

Read the directions at the top together. If possible, use an overhead projector and a transparency of the worksheet to show students how to fill-in the lines beside the hours of the day.

Ask them to please bring their completed worksheets to the next session.

Thank students for their attention and participation.













## **Episode 110 How to Achieve Your Financial Goals**

#### **Day Two**

### Day Two Introduction

Play part of the theme music for "Biz Kid\$" from the episode intro to motivate and engage the students. Then stop the music, welcome the students/youth to today's session, and introduce yourself.

#### **Review and Connect with the Previous Session**


The activity that followed viewing Episode 110 was to complete the "How I Spend My Time Diary" Worksheet.

- 1. Give students a moment to locate their papers.
- 2. Tell them that either with a partner or in a small group, they are going to compare and contrast the data they recorded about how they budget or use their time.
- 3. Next, allow five to ten minutes for all students to share their data with their partner or group.

#### Ask students to please return to their seats when ready.

#### Call on student volunteers to answer such questions as:

- Did everyone budget or use their time in exactly the same way?
- Were you surprised by any of the results?
- What is something you learned?













Conclude that people use time in different ways. Then add that successful people, like **Biz Kids**, have learned how to budget time and money carefully to achieve their goals. You want your audience to be successful in reaching their goals, whether the goal is something they want or something they need to do.

Explain that there are **long-term goals** that may take a year or more to achieve; and there are **short-term goals** that take three months or less. In order to reach their goals, it's best to have a plan. Say to your audience, "Stay tuned!"

Collect "Time Diary" papers to give to the teacher, while students have a minute to stretch and chat. Play a few seconds of the "Biz Kid\$" theme music, stop the music, and ask for their attention once more.

#### Activity

Ask students, "What should "Jo Student" do if he or she wants to earn an "A" in a class?"

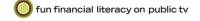
Remind them that a final grade is a long-term goal.

Record students' responses on a white board, chart paper, or use an overhead projector.

Conclude that there are specific behaviors that "Jo" could do on a weekly basis to reach that long-term goal. Smaller steps are considered **short-term** goals.

#### Answers may include:

- completing all homework neatly and on time.
- studying and reviewing the material.
- practicing the skills involved.













How they use their time is part of the plan! Explain that accomplishing these **short-term goals** will help them reach their **long-term goals** successfully. Repeat the adage, "Eat that elephant one bite at a time!" Tell students that the same is true for reaching financial goals.

Activity with "Get to my Goal" Worksheet

While distributing this worksheet, invite students/youth to stretch, and then be seated.


Remind students that a **financial goal** is a statement of something a person wants or needs to do with his or her money.

- On the board or using the overhead projector, write the words "Longterm Goal=Buy a new video-game system."
- 2. Then, below that write the words: **"Short-term Goals."** Ask students to offer short-term goals that could lead to the purchase of a new video-game system.

#### Some ideas might include:

- Researching different systems and comparing attributes.
- Saving allowance and gift money.
- Doing extra chores to earn additional money.
- Opening a savings account to store money and earn interest.
- Reviewing store fliers and the internet, comparing prices, and determining where to purchase the game system.
- Asking a parent or guardian to take you to the store to buy the game system, or to help you make the purchase online.

Record students' comments below the words "Short-term Goals".













- 3. Next, ask students if there is a particular **order** in which these goals must be met.
- 4. Have them **number the goals** in an order that makes sense.

Explain that they will have five minutes to consider and choose a **long-term personal financial goal**.

#### Some suggestions may include:

- taking a trip to an amusement park
- starting a business
- saving one hundred dollars or more
- buying a cell phone
- buying a car
- 5. Once they make a decision, they are to write their long-term personal financial goal at the top of the worksheet titled "Get to My Goal".

Be sure that all students have some scratch paper and a pen or pencil, as well as the worksheet.

#### Organize students into pairs.

Student pairs will have 15 minutes to share their long-term financial goals; and to help each other develop **four short-term goals** to use to reach the long-term goal.

As they create their lists on scratch paper, remind them to determine **the order** in which the short-term goals need to be accomplished.

Once students finalize the order in which they will complete their short-term goals, direct them to **transfer these goals** onto the **"Get to My Goal" Worksheet**.













The short-term goal they will complete first should be written in the bottom space on the worksheet, the next goal in the second space from the bottom, and so forth.

Students may then draw and color images that symbolize each goal on their worksheet.

Suggest that they take their worksheets home, post them in a visible place, read them daily, and mark and date each box as a goal is accomplished. They should celebrate when the long-term goal is reached!!!

#### **Summary and Review**

Remind students that Biz Kids, like the ones featured in this episode, know how to achieve financial goals.

- 1. Spend less than you make.
- 2. A budget will help you reach your goal.
- 3. Make sure that what you are actually spending matches what you should be spending by keeping accurate records.
- 4. Invest what's left over.
- 5. Start now because time is on your side!

Distribute the "Family Activity Sheet" and the "Biz Terms Sheet" for Episode 110 to all students. Encourage them to share their new knowledge with their families later today.

Thank students for their time, attention, and participation! Wish them good luck in setting and reaching goals.













### **Episode 110: How to Achieve Your Financial Goals**

#### **Family Activity Sheet**

#### **Episode 110 Synopsis:**

Join us and you'll learn to track your expenses, get control of your spending, and invest what's left over to reach your financial goals. You'll see the importance of starting young, while time is on your side. Meet some high school entrepreneurs who started a sports business.

#### **Family Activities:**

What kinds of financial goals did you have as a child?

- Did you want to save enough money to buy a bike, or spend a day at an amusement park?
- Share with your child what your goals were, discuss how you tried to reach them, and let your child ask questions and benefit from your experience.

With your child, develop a chart to track progress toward a family financial goal. One idea is to draw a huge piggy bank that is divided into increments, like \$10 or \$20, leading to the overall goal. Design this chart on poster board and hang it where the entire family can see the progress. Let your child keep track of the money that is saved to reach the goal by coloring or filling in the chart according to the amounts saved.

To get your child thinking about the small steps needed to reach a large goal, play this simple game. With your child, think of several financial goals, and write each one on a slip of paper. Set a timer for several minutes. Sit with your child, and draw one of the slips of paper. Take turns listing different steps that could be taken to reach the goal. The last player to list a step before the timer sounds is the winner for that round.









